#### **COMMUNITY SPACES & SERVICES**

#### **ATTACHMENT B**

# DESTINATION NAME - MIDCOAST DESTINATION BRAND STRATEGY

**ORDINARY MEETING** 

25 JULY 2018



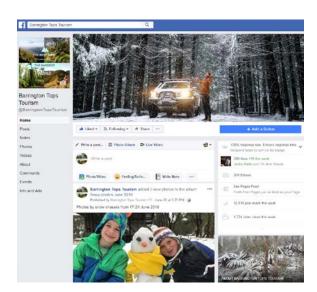
# BARRINGTON TOPS TOURISM


Thu 5 July, 2018



# Facebook Page Snapshot

- → 20,192 Likes
- - → 131.7k Likes
  - → 26.8k Comments
  - → 16.8k Shares
- → 26k Clicks





## Total Fans: Comparison - MdCoast



41,811



20,192



5,643



2,934

## Total Fans: Comparison - Competitors



26,998

PORT STEPHENS



20,192



12,681



PORT MACQUARIE

10,251

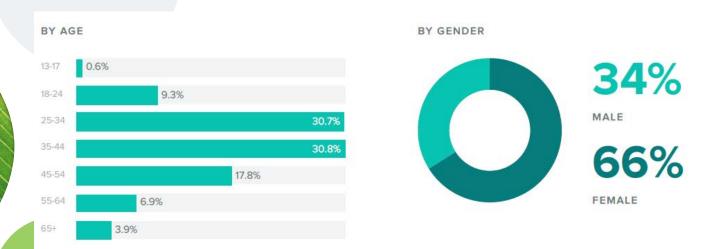


TOP 10 LOCATIONS			
Location	No.	% of Total Fans	
Newcastle, NSW, Australia	4445	30.30%	
Sydney, NSW, Australia	2882	19.65%	
Taree, NSW, Australia	544	3.71%	
Forster, NSW, Australia	491	3.35%	
Muswellbrook, NSW, Australia	463	3.16%	
Port Macquarie, NSW, Australia	442	3.01%	
Singleton, NSW, Australia	436	2.97%	
Cessnock, NSW, Australia	419	2.86%	
Maitland, NSW, Australia	412	2.81%	
Gloucester, NSW, Australia	318	2.17%	

Total Fan Numbers by Region			
Region	Total No.	Total %	
MidCoast	1617	11.02%	
Outside MidCoast	13051	88.98%	



#### Total Fans: Gender



**Women** between the ages of **35-44** are leading force among Barrington Tops Tourism fans.





662,100



175,400



89,500



21,500

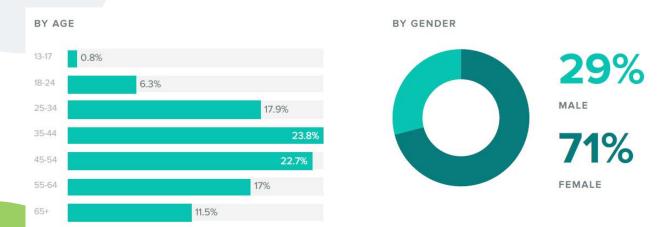


TOP 10 LOCATIONS			
Location	No.	% of Total Fans	
Sydney, NSW, Australia	16200	20.34%	
Newcastle, NSW, Australia	11600	14.57%	
Taree, NSW, Australia	3049	3.83%	
Gloucester, NSW, Australia	2996	3.76%	
Maitland, NSW, Australia	2777	3.49%	
Forster, NSW, Australia	2584	3.24%	
Port Macquarie, NSW, Australia	2381	2.99%	
Brisbane, QLD, Australia	1970	2.47%	
Muswellbrook, NSW, Australia	1868	2.35%	
Cessnock, NSW, Australia	1690	2.12%	

Engagement Rates by Region (Top 100)			
Region	Total No.	Total %	
MidCoast	11448	14.38%	
<b>Outside MidCoast</b>	68188	85.62%	

9 5/ 07/ **1**8

## Page Engagement: Gender

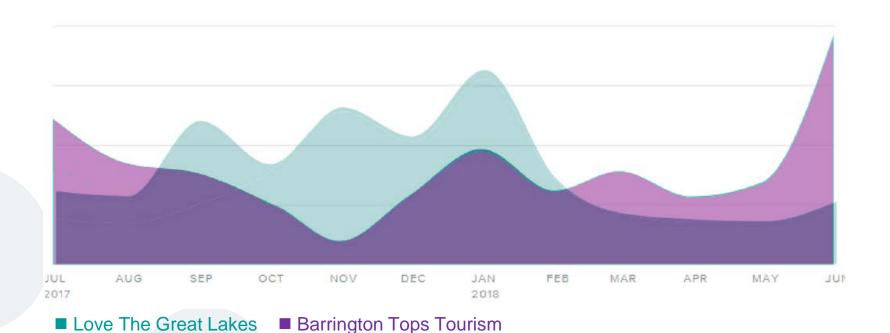


**Women** between the ages of **35-44** are most likely to engage with Barrington Tops Tourism.

5/07/18

#### **Seasonal Trends**

Impressions: July 20 17 – 30 June 20 18



Note: Impressions are the number of times your content is displayed in someone's feed